

## **Features**



RGB+CCT 16 Millions of colors to choose



Color temperature 2700K~6500K



Dim brightness/ Saturation



2.4G RF wire technology 2.4G RF wireless transmission



Signal transmitting & Modes synchronization



Remote control
Control distance 30m



Smartphone APP control (2.4GHz gateway is needed)



Support third party voice control (2.4GHz gateway is needed)



Waterproof and dustproof grade IP66

**Parameters** 

FUTC01	FUTC02
DC 24V	100-240V~ 50/60Hz
0.41A	0.18A
9W	9W
	>0.5
-20~45°C	-20~45°C
2700K~6500K	2700K~6500K
>80	>80
900LM	900LM
100LM/W	100LM/W
50000 hours	50000 hours
15°	15°
>10m	>10m
IP66	IP66
2.4GHz	2.4GHz
	DC 24V 0.41A 9W

Control Distance 30m

133mm	9 36mm 118mm
133mm ————	└ 50.2mm

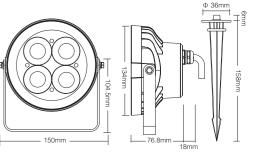
Model No.	FUTC03
Input Voltage	100-240V~ 50/60Hz
Rated Current	0.26A
Power	15W
PF	>0.5
Working Temp.	-20~45°C
Color Temp.	2700K~6500K
CRI	>80
Luminous Flux	1500LM
Light Efficiency	100LM/W
Lifespan	50000 hours
Beam Angle	15°
Illumination Distance	>10m
IP Rate	IP66
RF	2.4GHz
Control Distance	30m

15 mm 112.5mm	## ## ## ## ## ## ## ## ## ## ## ## ##
170mm	L51mm →

Model No.	FUTC05
Input Voltage	100-240V~ 50/60Hz
Rated Current	0.42A
Power	25W
PF	>0.5
Working Temp.	-20~45°C
Color Temp.	2700K~6500K
CRI	>80
Luminous Flux	2100LM
Light Efficiency	85LM/W
Lifespan	50000 hours
Beam Angle	15°
Illumination Distance	>15m
IP Rate	IP66
RF	2.4GHz
Control Distance	30m

RF	2.4GHz			
Control Distance	30m			
	112.5mm —	15 mm	Ф.35mm	





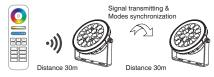
#### IP Rate: IP66 **RGB+CCT Smart LED Garden Light** Model No.: FUTC01 / FUTC02 / FUTC03 / FUTC05 / FUTC09

## Signal transmitting

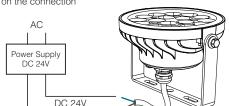
One lighting fixture can transmit the signals from the remote control to another lighting fixture within 30m, as long as there is a lighting fixture within 30m, the remote control distance can be

### Modes synchronization

Different lighting fixture can work synchronously when they are started at different times, controlled by the same remote, under same dynamic mode and within 30m distance.



Input Voltage DC 24V, don't need to distinguish polarity on the connection



# FUTC02 Connection diagram

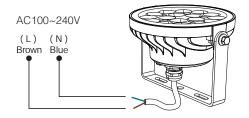
FUTC03 / FUTC05

AC100~240V

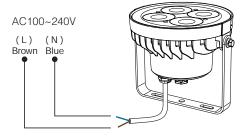
(L) (N) (±)

Brown Blue Yellow-green

Connection diagram



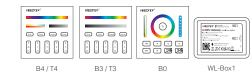
## FUTC09 Connection diagram



#### Link/Unlink

Compatible with these remote controls (Purchased separately)







Light will work after linking with remote control; for more details, pls read the remote instruction.

# **Dynamic Mode Sheet**

Number	Dynamic Mode	Brightness / Saturation / Speed
1	Mardi Gras	
2	Automatic color change	
3	Sam	
4	Gemstone	
5	Twilight	Adjustable
6	American	
7	Fat Tuesday	
8	Party	
9	Slow Color Splash	

- 4. Please do not use lighting fixtures around the mental area and high magnetic field, otherwise, it will badly affect the control distance.
- 5. Users must be correct, strict and solid to install the lighting fixtures; do not use the lighting fixtures on strenuous vibration area
- 6. The lighting fixtures will be heating on working, pls do not cover the lighting housing.

# Attention

- 1. When install the lighting fixtures, pls switch off the power to make sure the safty.
- 2. Please check whether the input voltage supply is in accordance with the lighting fixtures, and please check the connection of both the cathode and
- 3. Non-professional user cannot dismantle the lighting fixtures directly, otherwise, it may cause fire and electric shock.







